# Tech Rider



Phantom Limb (2023) is a project exploring the enigmatic and poetic relationship between a human being and the black box that is their interior through the use of a medical ultrasound machine. There are two versions of the work:

#### The performance

Uses the ultrasound as a source for live video and sound and least around 15 minutes, the performance includes the artist, ultrasound machine, PA, projector, lights and Blue curtains.

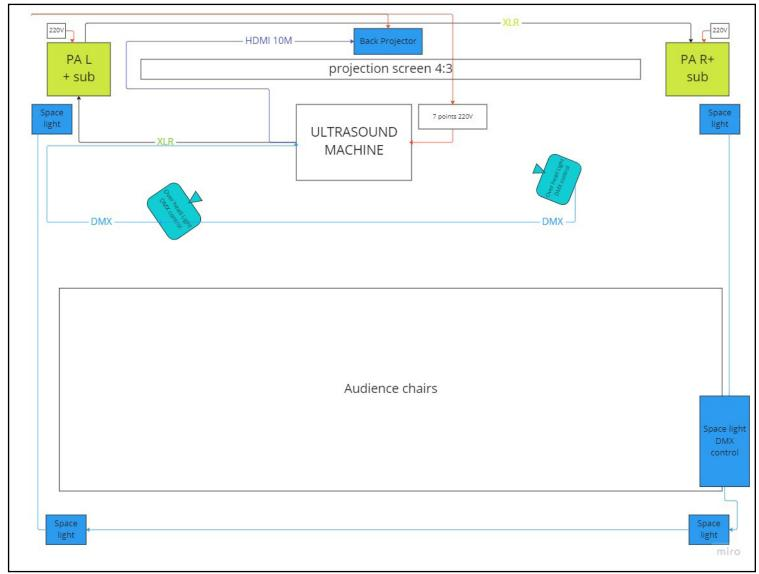
#### The installation

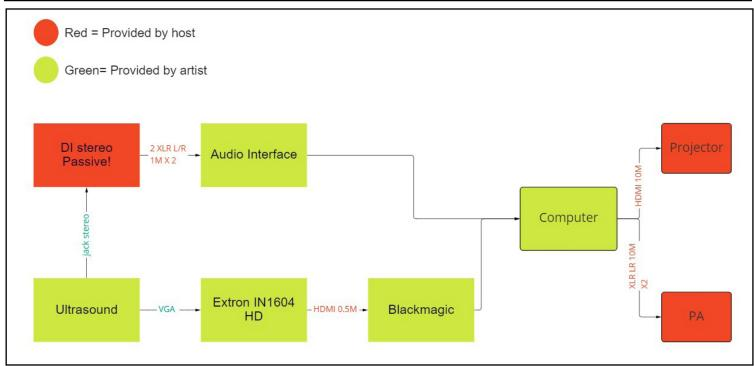
Is a stand-alone, using the ultrasound machine to paly back video through CRT and sound through headphones.



Contact
Amos Peled
amos.peled97@gmail.com
+31623371817
amospeled.net

## Performance set up



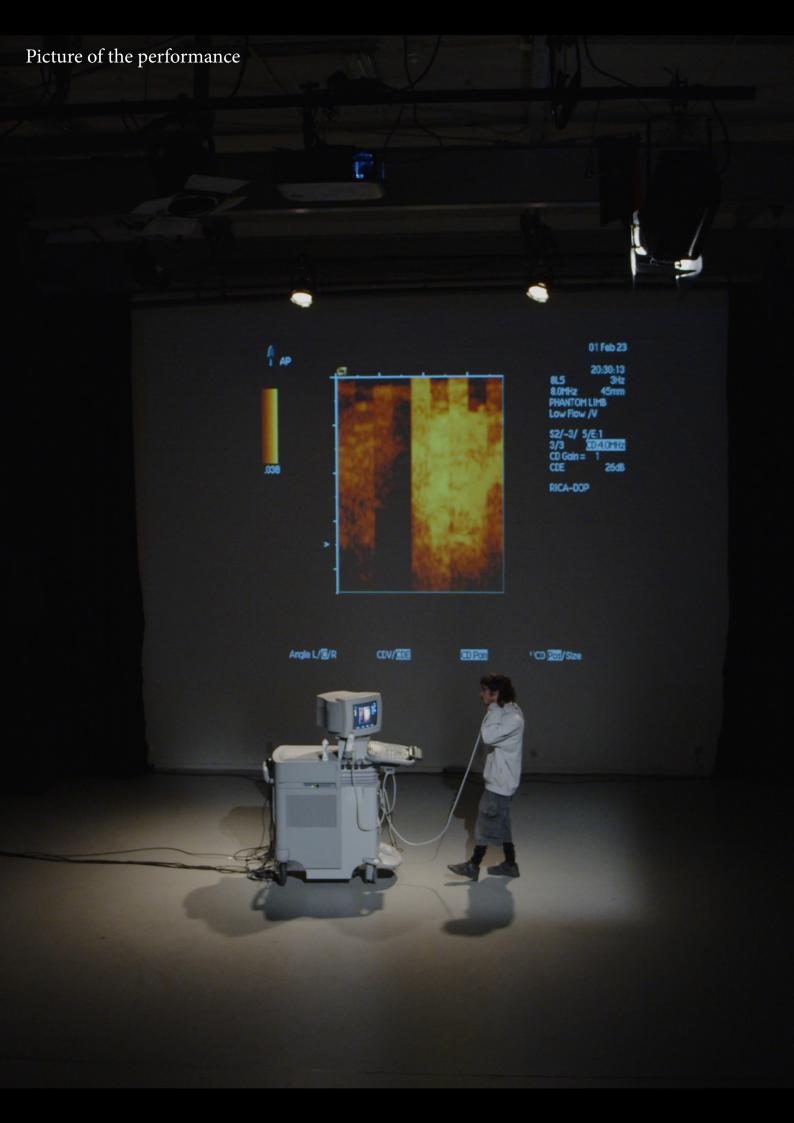


#### **Performance**

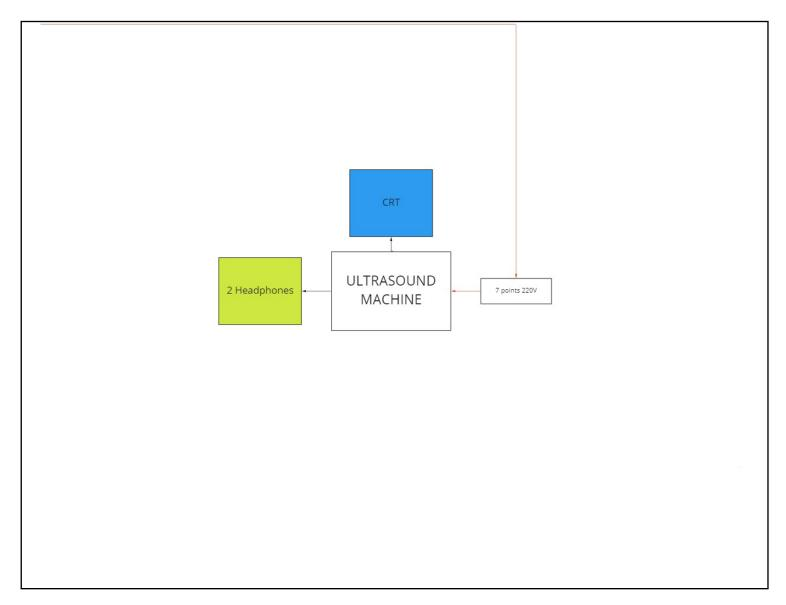
Name	Details	Amount	RED - HOST GREEN - ARTIST
Vidoe and ligth			
BLACKMAGIC ATEM MINI PRO	HDMI to USB	1	iii
Blackmagic intensity shutter	HDMI to USB	1	
Extron IN1604 HD	VGA to HDMI	1	
Back projector short throw	4000 lumens	1	
Projection screen	4:3 aspect ratio	1	
Theater light with mounting	To be discussed	1	
Spaces Ligths	LED DMX control	1	
DMX control unit	Small mixer for room ligth	1	
Vidoe and ligth cables	Details	Amount	
HDMI	10 M	1	
HDMI	0.5 M	2	
VGA	0.5 M	1	
DMX	10 M	4	
DMX	1 M	1	
Audio	Details	Amount	
Audio interface		1	
PA speaker active		2	
Sub		1	
Stands for speakers		2	
DI	Stereo passive	1	
Audio cables	Details	Amount	
Jack stereo to 2 mono jack			
XLR	10 M	1	
XLR	20 M	1	
General	Details	Amount	
Ultrasound Machines		1	
Chairs	To be discussed	20-40	
Electricity	As shown in the picture		

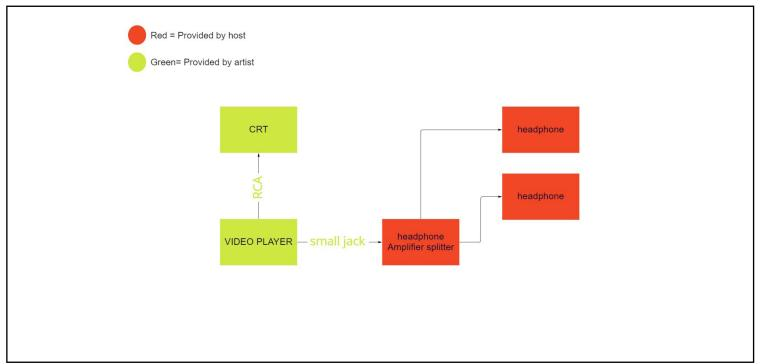
Note about electricity: min 2 different phases light and sound+set up preferences is 3 phase 1 light 2 sound 3 set up. The ultrasound is running on 2KV

The walls will be coverd by blue curtains that will be provided by the host, the artist is waiting for measurements of the space to decide on the curtains



## **Installation set up**





### **Installation**

Name	Details	Amount	Link	Status
Vidoe and Audio				
CRT screen		1		
Headphones splitter amplifier		1		
Headphones		2		
Vidoe Player	S-video out, loop playback	1		
General				
Ultrasound Machines		1		
Electricity		1		

Note about the installation: the installation is intended to run for around a month, so the better to use a good quality video player that supports auto paly back after turning off, in case problem with the electricity

